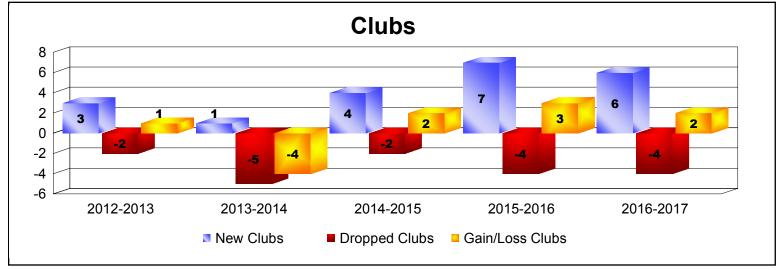
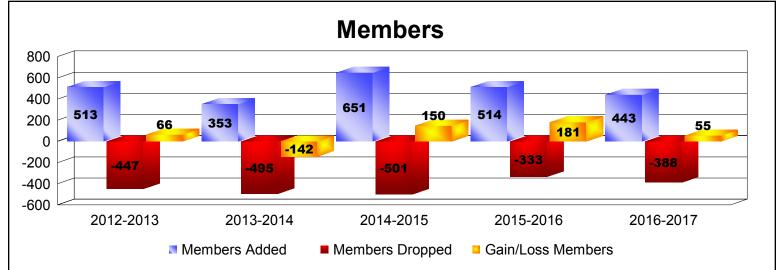
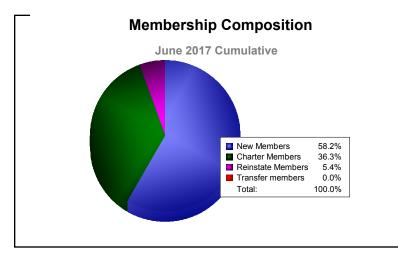
District 306 C2

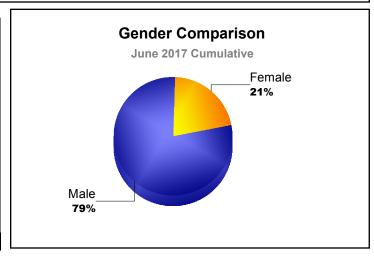
As of June 2017 Cumulative

Year	New Clubs	Dropped Clubs	Gain/ Loss Clubs	New Members	Charter Members	Reinstate Members	Transfer Members	Total Member Added	Total Members Dropped	Gain/ Loss Members
2012-2013	3	-2	1	252	88	166	7	513	-447	66
2013-2014	1	-5	-4	221	75	38	19	353	-495	-142
2014-2015	4	-2	2	311	213	119	8	651	-501	150
2015-2016	7	-4	3	262	203	45	4	514	-333	181
2016-2017	6	-4	2	258	161	24	0	443	-388	55
Average	4	-3	1	261	148	78	8	495	-433	62









MBR0065 Page 1 of 1 7/21/2017 12:50:54PM